

GMT MONTHLY MEMBERSHIP PROGRESS REPORT

Results as of: 2/28/2018

LOCATION: ONTARIO

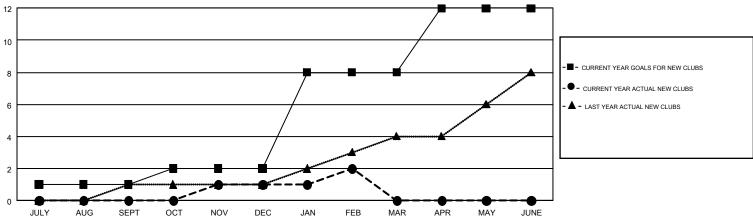
Multiple District A

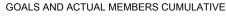


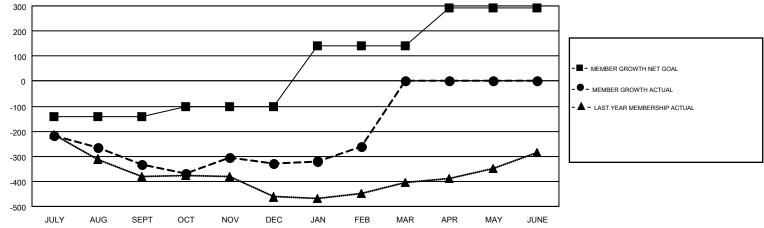
CHRIS LEWIS GMT CA 2

	Club	s		Members RESULTS FOR 2017-2018				
	RESULTS FOR	2017-2018						
QUARTER	NEW CLUB GOAL	NEW CLUBS	DROPPED CLUBS	QUARTER	MEMBER GROWTH NET GOAL	MEMBER GROWTH ACTUAL	DROPPED MEMBERS ACTUAL (including transfers)	
JULY/AUG/SEPT	1	0	1	JULY/AUG/SEPT	-141	192	467	
OCT/NOV/DEC	1	1	4	OCT/NOV/DEC	40	430	392	
JAN/FEB/MAR	6	1	0	JAN/FEB/MAR	242	236	157	
APR/MAY/JUNE	4	0	0	APR/MAY/JUNE	150	0	0	

GOALS AND ACTUAL NEW CLUBS CUMULATIVE







DROPPED CLUBS: 5		269 CLUBS OF 534 ADDED 1 OR MORE GENDER DISTRIBUTION O 2022 (74. 240)			
			MALE	9,223 (71.34%)	
DDODDED MEMBERS			FEMALE	3,705 (28.66%)	
DROPPED MEMBERS					
DECEASED	126	CLICK HERE FOR CUMULATIVE	TOTAL FAMILY UNIT MEMBERS		2,350
CLUB CANCELLED	46	MEMBERSHIP DATA			
OTHER 843			FAMILY MEMBERS PAYING HALF DUES		1,204
TOTAL	1,015		DOLO		